

Fiber Reinforced Polymer (FRP) ACI Guidelines and Field Installations

John P. Busel, FACI

National Concrete Consortium April 25, 2018 Coeur d'Alene, ID

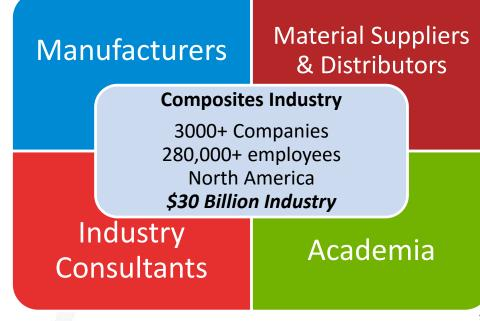
Outline

- About ACMA
- Introduction
- FRP Materials
- FRP Bars
- Standards & Specifications
- Applications
- Summary



About ACMA

• World's largest composites trade association representing the entire composites industry supply chain:





ACMA's Industry Council

 Mission - Promote the use and growth of FRP reinforcement (rebar, tendons & grids) in concrete and masonry applications through development of quality procedures, industry specifications, performance standards, and field application guidelines.





What are Composites? Fiber Reinforced Polymers (FRP)

- Composites defined as: materials created by the combination of two or more materials, to form a new and useful material with enhanced properties that are superior to those of the individual constituents alone
- Composites material
 - Engineered materials which consist of more than one material type.
 - Combination of polymer matrix and fiber reinforcement




FRP Materials

What is FRP?

Fibers

Provide strength and stiffness

Glass, Basalt, Carbon, Aramid



Constituents

Matrix (polymer)

Protects and transfers load between fibers Polyester, Epoxy,

Vinyl Ester, Urethane

Fiber Composite Matrix

Creates a material with attributes superior to either component alone! fibers **and** matrix both play critical roles in the composites material...



FRP Composites Rebar Features

- Impervious to chloride ion and chemical attack
- Tensile strength is greater that steel
- ¼ the weight of steel
- Transparent to magnetic fields and radar frequencies
- Electrically non-conductive
- Thermally non-conductive
- Fiber types: glass, basalt (emerging technology) and carbon



Where should FRP rebar be used?

- Corrosion: Any concrete member susceptible to corrosion by chloride ions or chemicals
- Alternative: To epoxy, galvanized, or stainless steel rebars
- Electro-magnetic: Any concrete member requiring non-ferrous reinforcement (toll booth area)
- Mining and tunneling: where machinery will "consume" the reinforced member
- Applications requiring Thermal non-conductivity



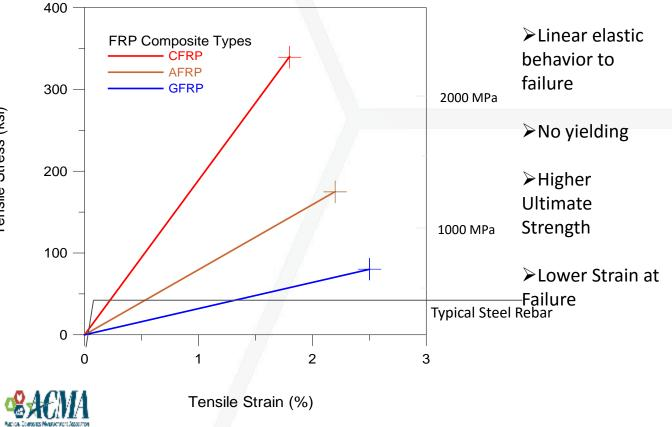
Why is FRP different from steel?

• FRP is Anisotropic

- High strength in the direction of the fibers
- This anisotropic behavior affects the shear strength, dowel action, and bond performance
- FRP does not exhibit yielding: the material is linear elastic until failure
 - Design should account for lack of ductility
 - Member does have substantial deformability
- You design FRP different than steel



Tensile Stress-Strain Characteristics of <u>Reinforcement Fibers</u>



Tensile Stress (ksi)

FRP Bar Properties Compared to Steel

	Steel	GFRP	CFRP
Yield Stress			
ksi	40 - 75	N/A	N/A
(MPa)	(276 - 517)		
Tensile Strength			
ksi	70 - 100	70 - 230	87 - 535
(MPa)	(483 - 690)	(483 - 1600)	(600 - 3690)
Elastic Modulus			
X 10 ³ ksi	29	5.1 - 7.4	15.9 - 84
(MPa)	(200)	(35 - 51)	(120 - 580)
Yield Strain %	.1425	N/A	N/A



Source: ACI 440.1R-15

Typical GFRP Bar Properties

Bar Designation	Nominal Bar Dia. (in.)	Nominal Cross Sectional Area (in ²)	Guaranteed Tensile Strength (ksi)	Guaranteed Ultimate Tensile Force (kip)
2	1⁄4	0.049	130	6.37
3	3/8	0.110	120	13.2
4	1/2	0.196	110	21.5
5	5/8	0.307	105	32.24
6	3⁄4	0.442	100	44.20
7	7/8	0.601	95	57.10
8	1	0.785	90	70.65

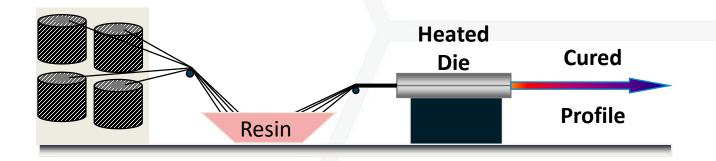
Note: Basalt Fiber (BFRP) bar properties are equivalent or slightly higher than GFRP



Pultrusion Process

Manufacturing Processes

• Manufacturing method used to manufacture FRP bars



- Continuous manufacturing process, unlimited lengths
- Bends are manufactured in the plant



FRP Bar Types

- Materials
 - Glass/vinylester (most used)

with software base bits date for the


and a start for a when the ten de the second and the

- Glass/polyurethane
- Basalt/epoxy
- Carbon/vinylester
- Forms
 - Solid
 - Round



FRP bar types

- Surface
 - > Ribbed (a)
 - Sand Coated (b)
 - Helically Wrapped and Sand Coated (c)^{c)}





Innovation – hollow bar



Courtesy of Composite Rebar Technologies, Inc.



ACI – rebar design guideline

- Design principles well established through extensive research
- Non-mandatory language
- ACI 440.1R-15
 - o 4th update to document
 - Current research added
 - Added direction on high temperature and fire effects
 - Design examples enhanced and reorganized.
- Guideline documents published in Europe and Japan using 440.1R

	Guide for the Design and Construction of Structural Concrete Reinforced with Fiber-Reinforced Polymer
10	(FRP) Bars
1 44018-1	
	American Concrete Institute




ACI – FRP Rebar Construction Spec

► ACI 440.5-18

- o Recently updated
- mandatory language (standard document)

GFRP bar

- o preparation,
- placement (including cover requirements, reinforcement supports),
- o repair, and field cutting






ACI – Standard Under Development

- New FRP Rebar Design Code
 - In 2014, ACI TAC approved a new standard development
- Dependent Code
 - Aligned with the exact chapters and structure ACI 318-14
 - Only chapters that impact FRP will be re-tooled to reflect the properties, characteristics, etc.
- Draft nearly finished (2019)



AASHTO design guide





- AASHTO LRFD design guide specifications published 2009
- Bridge decks and traffic railings, glass FRP (GFRP) bars
- Updated in 2018, presented to ASSHTO SCOBS T-6 for review and vote by AASHTO (June 2018)
- Design algorithms and resistance factors, detailing, material and construction specifications
- All concrete elements for a bridge

Canada - Highway Bridge Design Code



S6-14

Canadian Highway Bridge Design Code



Technology transitioned from government-subsidized research projects to actual commercialization Experience gained on viability of construction management practices where FRP reinforcement is adopted through traditional bid letting processes and competitive bidding from multiple FRP bar suppliers

End-user guidance spec's

FLORIDA DEPARTMENT OF TRANSPORTATION



FIBER REINFORCED POLYMER GUIDELINES (FRPG)

> FDOT STRUCTURES MANUAL VOLUME 4 JANUARY 2016



Specifications and Estimates/Specifications/ Materials Manual Section 12.1, Volume II

FIBER REINFORCED POLYMER COMPOSITES

Section 12.1, Volume II





International Code Council – Acceptance <u>Crite</u>ria

- AC454 Glass Fiber-reinforced Polymer (GFRP) Bars for Internal Reinforcement of Concrete Members—Approved June 2014
- Establishes guidelines for evaluation of an alternative reinforcement for steel-reinforced concrete structures, where the codes do not provide design provisions, or requirements for testing and determination of physical and mechanical properties of this type of reinforcement products.



FRP Rebar ASTM Test Methods

D7205-06(2016) Standard Test Method for Tensile Properties of Fiber Reinforced Polymer Matrix Composite Bars D7290-06(R17) Standard Practice for Evaluating Material Property Characteristic Values for Polymeric **Composites for Civil Engineering Structural Applications** D7337-12 Standard Test Method for Tensile Creep Rupture of Fiber Reinforced Polymer Matrix **Composite Bars** Standard Test Method for Pull-Off Strength for FRP Laminate Systems Bonded to Concrete D7522-15 Substrate D7565-10(2017) Standard Test Method for Determining Tensile Properties of Fiber Reinforced Polymer Matrix Composites Used for Strengthening of Civil Structures D7616-11(R17) Standard Test Method for Determining Apparent Overlap Splice Shear Strength Properties of Wet Lay-Up Fiber-Reinforced Polymer Matrix Composites Used for Strengthening Civil Structures D7617-11(R17) Standard Test Method for Transverse Shear Strength of Fiber-reinforced Polymer Matrix **Composite Bars** D7705-12 Standard Test Method for Alkali Resistance of Fiber Reinforced Polymer (FRP) Matrix Composite Bars used in Concrete Construction D7913-14 Standard Test Method for Bond Strength of Fiber-Reinforced Polymer Matrix Composite Bars to Concrete by Pullout Testing D7914-14 Standard Test Method for Strength of Fiber Reinforced Polymer (FRP) Bent Bars in Bend Locations D7958-17 Standard Test Method for Evaluation of Performance for FRP Composite Bonded to **Concrete Substrate using Beam Test** D7957-17 Standard Specification for Solid Round Glass Fiber Reinforced Polymer Bars for Concrete Reinforcement

Canadian Standards

- CSA S807–09
- Qualification and QA criteria



\$807-09

Specification for fibre-reinforced polymers






Durability

- Canadian report on Durability of GFRP bars in Bridge Decks in Service for 8-10 years
- Multiple reports from several institutions
- NO Degradation of GFRP bars found !
- Follow-up reports after 15 years

DURABILITY OF GFRP REINFORCED CONCRETE FROM FIELD DEMONSTRATION STRUCTURES

GFRP Durability Study (Project 5.17) - University of Manitoba

Final Report



Prepared by:

Dr. Maria Onofrei

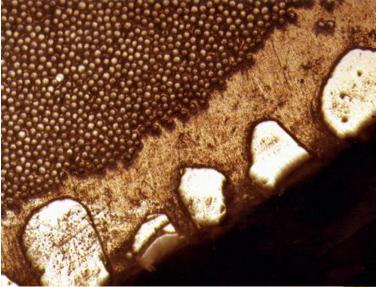
Adjunct Professor University of Manitoba Consultant ISIS Canada

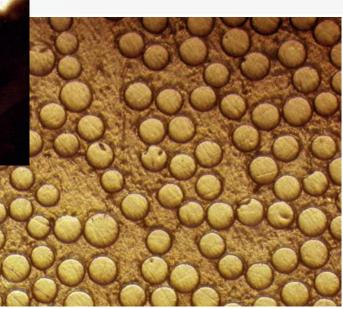
May 2005

Dr. M. Onofrei - Final Report, May 2005











Durability – USA

Sierrita de la Cruz Creek Bridge, Amarillo, Texas Constructed in 2000




Material sampling following 15 years of use in 2015





Durability - USA




SEM analysis confirmed that there was **no sign of deterioration** in the GFRP coupons. Glass fibers were intact **without loss of any cross-sectional areas**. Fibers were surrounded by the resin matrix and **no gap nor sign indicating the loss of bond between resin and fibers**, was observed.


Long-term Durability of GFRP Reinforcement in Concrete: A Case Study after 15 Years of Service - O. Gooranorimi¹, E. Dauer², J. Myers³, A. Nanni⁴ ^{1, 4} Dept., Civil, Architectural and Environmental Engineering, ² Dept., Biomedical Engineering, University of Miami, Coral Gables, 33146, Florida, USA. ³ Dept., Civil, Architecture and Environmental Engineering, Missouri University of Science and Technology, Rolla, 65409, Missouri, USA.



Durability - USA

Elemental scatter in GFRP bars after 15 years of service at magnification level of 300x: SEM image of GFRP (a) and elemental distributions of: Ca (b), Si (c), Al (d), C (e), and O (f)





- Comparing the result of EDS analysis performed on the in-service and control samples confirmed that no change in chemical composition of fiber and matrix occurred after 15 years of service
- Silica was not dissolved in the alkaline environment of concrete

Long-term Durability of GFRP Reinforcement in Concrete: A Case Study after 15 Years of Service - O. Gooranorimi¹, E. Dauer², J. Myers³, A. Nanni⁴ ^{1, 4} Dept., Civil, Architectural and Environmental Engineering, ² Dept., Biomedical Engineering, University of Miami, Coral Gables, 33146, Florida, USA. ³ Dept., Civil, Architecture and Environmental Engineering, Missouri University of Science and Technology, Rolla, 65409, Missouri, USA.



Applications: Concrete Exposed to <u>De-Icing Chlorides</u>

- Bridge Decks & Railings
- Median Barriers
- Approach Slabs
- Salt Storage Facilities
- Continuously Reinforced Concrete Paving
- Parking Structures
- Precast Elements including Manhole Covers, Culverts, Rail Grade Crossings, Full-Depth Bridge Deck Panels



Applications: Concrete Exposed to Marine Chlorides

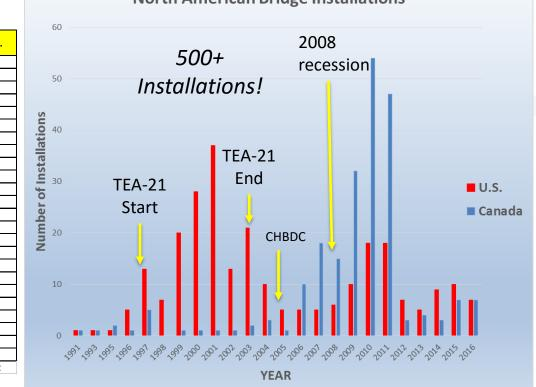
- Sea Walls, Wharfs, Quays & Dry Docks
- Coastal Construction exposed to Salt Fog
- Desalinization intakes
- Port Aprons



Overview of Installations



Vehicular Bridge Installations





Bridge Installations	Canada	U.S.	
1991	1	1	
1993	1	1	
1995	2	1	
1996	1	5	
1997	5	13	
1998	0	7	
1999	1	20	
2000	1	28	
2001	1	37	
2002	1	13	
2003	2	21	
2004	3	10	
2005	1	5	
2006	10	5	
2007	18	5	
2008	15	6	
2009	32	10	
2010	54	18	
2011	47	18	
2012	3	7	
2013	4	5	
2014	3	9	
2015	7	10	
2016	7	7	
	220	262	

North American Bridge Installations

FRP Products Used in North American Installations

Product Applications	Number of Installations		
Product Applications	USA	Canada	
Deck Panel System	70	2*	
Deck Superstructure	49	0	
Girder/Beam	54	9	
Concrete Deck with rebar/grid	65	202	
Tendon/Cable	13	7	
Panel	18	1	
Abutment / Footing	3	4	
Parapet, Barrier, Enclosure, sidewalk	9	41	
Piling / Column	3	1	
Pier (Column) Fendering Systems	14	0	
FRP / Glulam Beam	9	0	
Carbon Fiber/Glass Concrete Filled Arch	17	0	

Source: ACMA, 2016

Note: Does not include repair/strengthening



FRP Rebar Use in USA <u>65 Bridges – 27 States</u>

Colorado	2	New Hampshire	1				
Connecticut	1	New York	3				
Florida	8	North Carolina	1				
Georgia	2	Ohio	4		Applications		
Indiana	1	Oregon	1				
Iowa	2	PA/NJ	1		Deck, parapet,	Parapet,	
Kansas	1	Pennsylvania	1		barrier,	barrier,	
Kentucky	2	Texas	3	Deck only	enclosure,	enclosure, and/or	
Mass	1	Utah	2		and/or	sidewalk	
Maine	4	Vermont	1		sidewalk		
Michigan	2	Virginia	1	56	5	4	
Minnesota	1	West Virginia	9				
Missouri	6	Wisconson	3				
Nebraska	1		Ū				



Source: ACMA, 2016

FRP Rebar Use in Canada 202 Bridges – 4 Provinces

	Rebar	Deck only	Deck, parapet, barrier, enclosure, and/or sidewalk	Parapet, barrier, enclosure, and/or sidewalk
Bridges in Canada	202	167	23	12



Source: ACMA, 2016

McKinleyville, WV (1996) – 21+ years service



Courtesy of West Virginia Univ. CFC



1st Bridge with FRP Rebar

Inspected in 2013

Nipigon River Cable-Stayed Bridge



The First Deck Slab Reinforced with GFRP Bars in Cable Stayed Bridge



Nipigon River Cable-Stayed Bridge

- 2012-2017
- ~827 ft. (252m) in length
- two-span, four lanes
- 480 precast concrete panels (10 ft. x 23 ft.)
- High Performance concrete
- Panel joint filled with UHPFRC
- Many partners





Halls River Bridge Replacement





Halls River Bridge Replacement

- Under Construction Homosassa, FL (north of Tampa)
- ~186 ft. overall bridge length, 58 ft. wide
- 5 spans (37 ft.), continuous deck, simple span beams
- Owner: Citrus County, Designer: FDOT, Funding: FHWA
- Experimental Project with Innovative Materials First in Florida
 - <u>Superstructure</u>: Hybrid Composite Beams; GFRP Bars: Deck, Barriers & Approach Slabs
 - <u>Substructure</u>: CFRP Pre-stressed Piles; Bent Caps: GFRP Bars
 - <u>Sheet Pile Walls</u>: CFRP Sheet Piles; Wall Cap: GFRP Bars
- Contractor Bid Cost \$6.016 Million (Structures = \$4.06 Million)
 - Bridge Cost = \$218 / sq. ft. (Conventional Construction = \$166 / sq. ft.)
- Accelerated Construction
 - Lighter Materials Beams and Rebar
 - Faster Transportation and Delivery reduced construction time




Fort Knox Bridge

- 2012
- Two 40' spans



- Concrete abutments and central pier
- Span 1 Hybrid Composite Beams with SAFPLANK[®] SIP forms and uncoated steel reinforced concrete deck
- Span 2 Steel beams with concrete deck using GRIDFORM[™] SIP form and reinforcement





USACOE Conclusions

- Load tests confirm that both spans meet the design requirements
- GRIDFORM[™] reduced installation time by 80% and labor costs by more than 75%
- FRP reinforcing elements will be included in Unified Facilities Criteria

Kansas City – I-635 over State Ave

- Oct/Nov 2013
- First Interstate Highway
- Bridge dimensions - 32 ft x 232 ft
- Bridge construction
 - cast in place concrete on steel girders
- FRP rebar
 - top/bottom mat
- Cost
 - Bids were same for installed cost of epoxy coated & GFRP





Innovation Bridge – Univ. of Miami

- May 2016 installed
- 70 ft x 14 ft pedestrian bridge
- Combines BFRP, CFRP, GFRP
- Concrete elements:
 - foundation auger-cast piles (40 ft)
 - precast prestressed girders (66 ft)
 - cast-in-place pile caps
 - side blocks
 - back walls
 - deck topping and curbs
- closed continuous stirrups and preassembled pile cages







Seawall & Road Side Barrier - Maui, HI <u>Honoapiilani Highway – built in 2001</u>



Courtesy of Hughes Brothers



Seawall - Honoapiilani Highway under Construction (2012)



Courtesy of Hughes Brothers



Seawall - Honoapiilani Highway (2012)





Courtesy of Hughes Brothers



53rd Ave Bridge Bettendorf, IA (2001)



Morristown Bridge Vermont 2002





Concrete cast-in-place May 2002

Bridge opened to traffic July 2002



Courtesy of Pultrall, Inc.

Emma Park Bridge, Pleasant Grove, Utah DOT (2009)



Courtesy of Hughes Brothers, Inc.



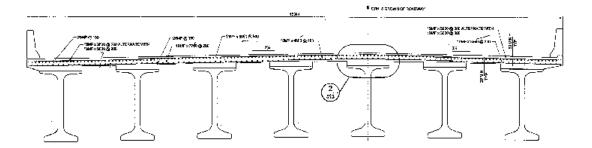
Emma Park Bridge

- Full Depth Precast top & bottom mat
- Cost premium in 2009 to use GFRP over Epoxy bar
 - 14% greater deck cost due in large part to additional girders
 - On a 1:1 basis, GFRP bars equal in unit price to epoxy steel



Floodway Bridge, Manitoba, Canada (2005)

- 2 Bridges 8 spans each
- 2 Lanes Each Bridge
- 142 feet typical span
- 1136 feet total length (1/5 mile)
- 50 foot Wide
- 9 inch thick Deck Slab, 8 feet Girder Spacing





Floodway Bridge, Manitoba, Canada

- Largest Steel Free Deck Project
- Largest FRP reinforced bridge in the world
- 8 Truckloads of GFRP Rebar
- 150 Tons of GFRP = 1.2 million lbs of steel rebar (30 truckloads)
 - Primarily #8 and #3 Longitudinal
 - #6 Transverse
- 3200 CY concrete (6400 tons)





Floodway Bridge, Manitoba, Canada





Courtesy of Hughes Bros.

Noden Causeway, Ontario, Canada

• Prestressed/precast deck





Courtesy of Pultrall, Inc.

I-75- Tampa ~ Deck Replacement – NSM Stitching (repair / upgrade)



Courtesy of Hughes Bros.



Canada - Eagle River Bridge, box girder





Courtesy of Pultrall, Inc.

Summary

- Complete set of guides, test methods and standards are available for FRP bars
- Many bridges built with FRP bars and performing well
- Non-proprietary solution, traditional supply chain acquisition & installation in place
- Extended service life of FRP reinforced decks is expected
- Many practices adopted for corrosion protection are not necessary with FRP bars
- Holistic view of bridge deck construction makes FRP bars the best value proposition





John P. Busel, FACI Vice President, Composites Growth Initiative American Composites Manufacturers Association (ACMA) P: 914-961-8007 E: jbusel@acmanet.org

