


Applications for post-installed rebar connections.




Horizontal wall connection



Closing a ceiling opening



Column connection

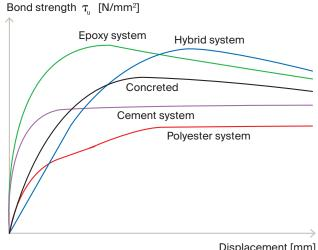


Stair connection

Post-installed vs. cast-in bars.

Performance

Reinforcement bars used with fischer injection mortars according to the building authority approval exceed the bond strength of concrete rods (Fig. 1). Therefore the design is carried out in Germany analogous to concrete rods according to DIN EN 1992-1-1 (EC 2) with NA or according to TR 069. Compared to the design according to EC2 Part 1-1, the new design method TR 069 offers new opportunities: Deeper concrete covers, thinner component thickness, shallower anchorage depths or non-existing connection reinforcement in the present structure. fischer offers two different solutions for post-installed rebar connections - The injection mortar RebarConnect FIS RC II, consisting of a vinylester formulation and the injection mortar FIS EM Plus, which is based on an Epoxy system. The load transfer of cast-in and post-installed rebar connections does not differ significantly from each other. In the case of a cast-in bar, the tensile or compressive force in the bar is transferred into the concrete as a compressive force via the ribbing. In the case of a post-installed rebars, the loads are first transmitted via the ribbing into the injection mortar, which then transfers them into the surrounding concrete via a bonding effect.



Displacement [mm]

Example: $d_s = 20 \text{ mm}$ $l_s = 300 \text{ mm}$ C20/25

Corrosion protection

Concrete reinforcement bars are protected against corrosion by the alkaline environment of the cement contained in the concrete, which has a pH value of 12 - 14. They also have this protection, the so-called passivation, when using fischer injection mortars. This is possible, because the fischer injection mortars for post-installed rebar connections have a pH value of ≥ 12.0. Thus, protection against corrosion is the same as that for cast-in rods.

Fire protection

Safety when it matters! Especially a load-bearing reinforced concrete structure must not fail in the event of a fire. This also applies to post-installed rebar connections. The fischer injection mortars with approval for post-installed rebar connections have proven their performance even under fire conditions. The European Technical Assessment (ETA) also permits designs up to fire resistance class R 180.

Execution security

In Germany, the Technical Building Regulations (MVV TB) or the administrative regulations (VV TB) of the respective federal states for post-installed rebar connections request certification of both the construction operatives as well as the main contractor. The fischer Academy offers certification courses for this purpose, which in addition to a theoretical part also includes practical training in exact drilling, cleaning, bubble-free filling of the drill hole and the final insertion of the reinforcing rod.

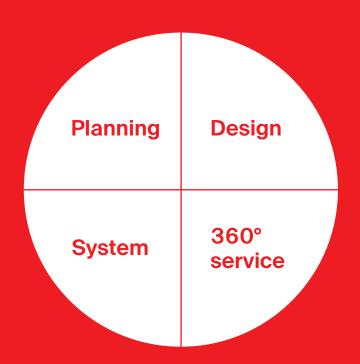
From planning to completion.

Planning safe and efficient constructions

Whether cast-in, with or without rebar connection – All projects have one thing in common: They start with the planning. Whether the design is according to anchor theory, rebar theory or done according to the new EOTA Technical Report TR 069 is your decision. With the fischer solutions there are no longer limits to your planning.

Design - Safe and reliable with REBAR-FIX

The modular design suite "FiXperience" offers safe and reliable designs making it quick and easy to use. Using the Design software, Post-installd rebar connections can be easily designed using either end anchorages or lap joints.



System - The right solution for every application

Whether ETA or ICC-ESR (ICC Evaluation Service Report), whether 100 years of service life, seismic approval or fire assessment. With the fischer systems, consisting of injection mortar and the matching accessories, you are optimally equipped for every application. From the drill hole creation to completion:

With the fischer FIS-Rebar case you will have the right system components with you at all times. The fischer range of drill bits together with the fischer dispenser complete the package.

360° service

With fischer, no customer is left alone. No matter how difficult, unique or impossible the task seems, with our 360° service package you will find the right solution for your needs. We will support you before, during and after the completion of your project.

Design methods compared.

Nowadays, post-installed rebar connections can be created for many different applications as per EC2. Embedding the reinforcing bars relatively short is often sufficient, particularly if a small floor opening requires in filling. Points that require clarification include whether shear loads and additional tensile forces exist or whether a rigid moment connection is required or if rebar is already present in the existing structure. These aspects will affect which design method should be used.

Rebar theory

The loads in post-installed reinforcing bars are transferred through struts in the concrete into the reinforcement, in which case the post-installed bars are treated as cast-in bars. According to rebar theory (EN 1992-1-1), reinforcing bars can be post-installed with and without connecting reinforcement.

Anchor theory

EN 1992-4 only utilises the tensile strength of the concrete. The bond strength is considerably higher than that according to rebar theory and embedment depths of 4 to 20 times the diameter of the bars are covered. Unlike in rebar theory, shear loads can be transferred in addition to tensile loads.

TR 069

TR 069 bridges the gap between rebar and anchor theory and uses elements of both design approaches, allowing post-installed, rigid rebar connections to be carried out even in cases where there is no starter bar in the existing structure and only relatively short embedment depths are possible. This is possible as the bond strength is significantly higher than that according to rebar theory.

Design method characteristics (comparative questions)	Post-installed rebar connection (EN 1992-1-1)	Anchor connection (EN 1992-4)	Rigid post-installed rebar connection (TR 069)
Is a starter bar/continuing reinforcement required?	Yes	No	No
What is the required edge spacing for high tensile loads?	Very low	Large	Large
How large is the expected displacement?	Very low	Low	Low
How large is the necessary embedment depth for an effective anchorage under tensile load?	Quite large	Not very large	Not very large
How large is the necessary member thickness (towards the bar axis)?	Quite large	Not very large	Not very large
Do installers need to be certified?	Yes (in Germany)	No	No
Can shear loads also be transferred?	No, but can be transferred through interface roughness	Yes, through the anchor	No, but can be transferred through interface roughness
Are linear or free bar layouts possible according to this design code?	Yes	No, max. 9 anchors	Yes
What is the minimum concrete grade?	C12/15	C12/15 (anchor ETA not yet applicable)	C20/25
Does this design method differentiate between cracked and non-cracked strength?	No	Yes, reduced resistance in cracked concrete	Yes, reduced resistance in cracked concrete
Are concrete-concrete connections regulated?	Yes	No	Yes

Solutions for post-installed rebar connections.





The RebarConnect FIS RC II injection mortar is an easy-to-use solution at an attractive price. This mortar is unbeatable even at low temperatures and for deep embedment depths.

Rebar connections can be carried out with rebar diameters of up to 40 millimetres with the high-quality epoxy mortar FIS EM Plus - including in diamond-drilled holes - or alternatively with the FRA rebar anchor, requiring little effort to clean the drill hole.

fischer offers various ETA approved systems to create post-installed rebar connections. In the following overview table you can see the main differences between the fischer system.

Designation injection mortar	FIS RC II	FIS EM Plus	
European Technical Assessment	ETA-22/0502	ETA-17/1056	ETA-22/0001
Connection + verification as per EN 1992-1-1	End anchorage, overlap joint, cover envelope line of tensile force	End anchorage, overlap joint, cover envelope line of tensile force	-
Connection + verification as per TR 069	-	-	Rigid connection without overlap
Bar diameters	ø 8 – 32 mm	ø 8 – 40 mm	ø 8 – 40 mm
Rebar anchors	FRA M12 – M24	FRA M12 – M24	-
Maximum embedment depth	2,000 mm	2,000 mm	2,000 mm
Installation temperature in the base material	–10 °C bis +40° C	-5 °C to +40 °C	-5 °C to +40 °C
Minimum curing time	12 h – 35 min.	200 h – 5 h	200 h – 5 h
Hammer drilling	Yes	Yes	Yes
Hollow drilling	Yes	Yes	Yes
Diamond drilling	No	Yes	No
Dry and wet drill hole	Yes	Yes	Yes
Water-filled drill hole	No	No	Yes
Drill hole cleaning in case of hammer drilling	Blow out 2x, brush 2x, blow out 2x	Blow out 4x	Blow out 2x, brush 2x, blow out 2x
100-years service life	Yes	Yes	Yes
Application under seismic exposure	No	Yes	No
Application under fire exposure	Yes	Yes, R30 - R240	No

Performance characteristics at a glance.

Approved systems according to ETA & ICC-ESR



Whether ETA, ICC-ESR, 100 years of service life, seismic approval or fire assessment, with the right fischer system and the right accessories for your application, you are always on the safe side.

REBAR-FIX software for design



With the fischer REBAR-FIX software you can quickly and reliably create a verifiable proof for post-installed rebar connections using clearly defined connection situations based on approvals.

Back-Office Support



Demanding projects are our strength. With more than 20 years of experience in the field of post-installed rebar connections we find a solution for every challenge. Whether by phone or on site - our qualified technical consultants support you whenever needed.

The fischer assembly protocol



With the fischer Pro App, construction projects are documented quickly, wherever they are located: directly on the construction site. The digital documentation of post-installed rebar connections are with you at all times.

fischer certified



Whether on site or in the fischer Academy, our experts train companies and users. fischer certifies training participants for post-installed rebar connections and also offers numerous trainings for planners, structural engineers and installers.

RebarConnect FIS RC II. The economical injection mortar for post-installed rebar connections.



Functioning

The RebarConnect FIS RC II injection mortar is the first choice for post-installed rebar connections for construction and civil engineering. Due to its price point, FIS RC II is the cost effective solution for any contractor who needs to carry out a post-installed rebar connection.

Your advantages at a glance

- The European Technical Assessment (ETA) regulates the application of post-installed rebar connections with reinforcing bars of 8-32 mm diameter and an embedment depth of up to 2 meters.
- The short processing and curing times ensure work is completed quickly.
- Processing at different substrate temperatures from -10 °C to +40 °C allows an universal use.
- The injection mortar RebarConnect FIS RC II is approved for use in holes drilled with hollow or hammer drill bits.
- In addition, the FIS RC II is suitable for post-installed rebar connections with a service life of 100 years.

Suitable for building materials, such as:







Cracked concrete

Approvals



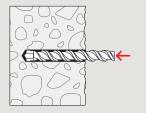
ETA-22/0501, for cracked and uncracked concrete



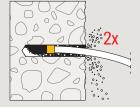
ETA-22/0502, for post-installed rebar connection

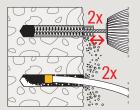
Installation and Processing time.

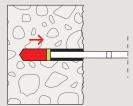
Installation

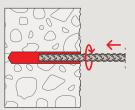


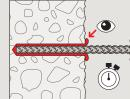












Processing and curing times FIS RC II

RebarConnect FIS RC II						
Temperature in the anchorage ground	Maximum processing time	Minimum curing tir	ne¹)			
	t _{work}	t _{cure}				
[° C]	[min]	[hours]	[min]			
-10 to +0 ²⁾	20	12	_			
> +0 to +5 ²⁾	13	3	_			
> +5 to +10 ²⁾	9	-	90			
> +10 to +20	5	_	60			
> +20 to +30	4	-	45			
> +30 to +40 ³⁾	2	_	35			

- 1) In damp concrete, the curing times must be doubled.
- 2) At temperatures in the anchorage base below 10 °C , heat the mortar cartridge to +15 °C .
- 3) At temperatures in the anchorage base above 30 $^{\circ}$ C, cool the mortar cartridge to +10 $^{\circ}$ C.

FIS EM Plus.

The powerful injection mortar for post-installed rebar connections.



Functioning

The formulation of the fischer epoxy resin mortar FIS EM Plus offers a wider range of applications for post-installed rebar connections both according to the already established Eurocode 2 (EC 2) and according to the EOTA Technical Report TR 069. The latter enables a design method for anchorages of post-installed rebars with improved composite gap behaviour compared to EN 1992-1-1.

Your advantages at a glance

- Approved for rebar connections with a diameter of 8-40 mm and an embedment depth of up to 2 m.
- The installation is approved for drill holes created with hammer, hollow and diamond drills according to the assessment.
- Long open and curing times ensure sufficient installation time for large embedment depths.
- The injection mortar can be used at low temperatures down to -5 °C.
- Use with the fischer FRA reinforcement anchor is included in the assessment.
- In the case of hammer-drilled boreholes, no brushing out is required, allowing for quicker installation.
- The FIS EM Plus is approved for rebar connections with a service life of 100 years.

Suitable for building materials, such as:







Cracked concrete

Approvals



ETA-17/1056, for post-installed rebar connection



for cracked and uncracked concrete, Seismic performance catagories C1, C2



ICC-ES for cracked and uncracked concrete, postinstalled rebar connection



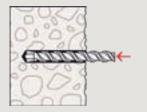
aBG Water Resources Act (WHG)



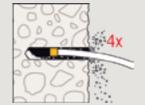
Fire resistance class R 240

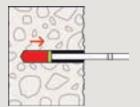
Installation and Processing time.

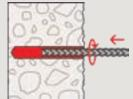
Installation in hammer-drilled or hollow-drill-bit holes

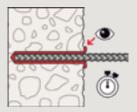








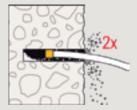


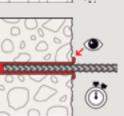


Installation in diamond-drilled holes











Processing and curing times FIS EM Plus

FIS EM Plus						
Temperature in the anchorage base	Maximum processing time	Minimum curing time 1)				
	t _{work}	t _{cure}				
[° C]	[min]	[hours]				
-5 to +0	240	200				
> +0 to +5	150	90				
> +5 to +10	120	40				
> +10 to +20	30	18				
> +20 to +30	14	10				
> +30 to +40	7	5				

¹⁾ In damp concrete, the curing times must be doubled

Assortment

Injection mortar FIS RC II





DO IL COST O

FIS RC II 360 S	FIS RC II 8	25 8	FIS MR Plus	FIS JIMR		
		Approval	Languages on cartridge	Scale unit	Contents	Sales unit
Item	ArtNo.	ETA				[pcs]
FIS RC II 360 S	567517	•	DE, EN, IT	180	1x cartridge 360ml, 2x static mixer FIS MR Plus	1
FIS RC II 825 S	567514	•	DE, EN, FR, IT, NL	415	1x cartridge 825ml, 2x static mixer FIS JMR 825	1
FIS MR Plus	545853	_	_	_	10 static mixer for FIS RC II 360 S	10
FIS.IMR	567522	_	_	_	12 static mixer für FIS RC II 825 S	12

Injection mortar FIS EM Plus









FIS EM Plus 390 S

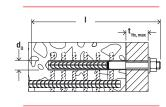
FIS EM Plus $585\,\mathrm{S}$

FIS EM Plus 1500 S

FIS MR Plus

FIS UMR

		0 000 0	110 2 1100 1000 0			
		Approval	Languages on catridge	Scale unit	Contents	Sales unit
Item	ArtNo.	ETA				[pcs]
FIS EM Plus 390 S	544171	•	DE	180	1 cartridge 390 ml + 2 x static mixer FIS MR Plus	1
FIS EM Plus 585 S	567989	•	DE, FR, NL	270	1 cartridge 585 ml + 2 x static mixer FIS UMR	1
FIS EM Plus 1500 S	544167	•	DE, FR, IT, ES, EN, PL	700	1 cartridge 1500 ml + 2 x static mixer FIS UMR	1
FIS MR Plus	545853	-	-	_	10 static mixer for FIS EM Plus 390 S	10
FIS UMR	520593	_	_	_	10 static mixer for FIS EM Plus 585 S, FIS EM Plus 1500 S	10



Rebar anchor FRA



FKA								
		Approval	Total length	Max. fixing thickness	Drill hole	Fill quantity at max. embedment depth	Sales unit	
			1	t _{fix}	d ₀			
Item	ArtNo.	ETA	[mm]	[mm]	[Ø mm]	[scale unit]	[pcs]	
FRA 12/900 M12-60 ¹⁾	ArtNo. 505529	ETA ●	[mm] 975	[mm] 60	[Ø mm]	[scale unit] 50	[pcs] 8	
-		ETA ●						

¹⁾ Reinforcing bar with friction welded threaded part made of A4 stainless steel.

Cleaning brushes / Brush extension / SDS Chuck



Cleaning brush with thread M 8

FIS brush extension

SDS Chuck M8

Sicarring brush with thicat in o		i io biusii exterisioi	•	SDS CHUCK WO	
		For drilling diameter	Colour	Length	Sales unit
Item	ArtNo.	[mm]		[mm]	[pcs]
BSB for drill-Ø 12 mm	001490	12	white	180	1
BSB for drill-Ø 14 mm	001491	14	blue	180	1
BSB for drill-Ø 16 mm	001492	16	red	180	1
BSB for drill-Ø 18 mm	001493	18	yellow	180	1
BSB for drill-Ø 20 mm	001494	20	green	180	1
BSB for drill-Ø 25 mm	001495	25	black	180	1
BSB for drill-Ø 30 mm	090063	30	grey	180	1
BSB for drill-Ø 35 mm	090071	34	brown	180	1
BSB for drill-Ø 40 mm	505061	40	_	180	1
BSB for drill-Ø 40 mm	506254	45	-	180	1
BSB for drill-Ø 55 mm	505062	55	_	180	1
FIS brush extension	508791	-	_	420	1
SDS Chuck M8	530332	_	_	_	1

Injection adapter / Extension tube





Injection adapter

Injection adapter

Extension	tube
LALGIIGIOII	Lubo

		Colour	Fit to extension tube	For drilling diameter	Sales unit
4	A-t N-		101	[mm]	[max]
Item	ArtNo.		[Ø]	[mm]	[pcs]
Injection adapter (Ø 9) for drill-Ø 12 mm	001497	ecru	9	12	10
njection adapter (Ø 9) for drill-Ø 14 mm	001498	blue	9	14	10
Injection adapter (Ø 9) for drill-Ø 16 mm	001499	red	9	16	10
Injection adapter (Ø 9) for drill-Ø 18 mm	001483	yellow	9	18	10
Injection adapter (Ø 9) for drill-Ø 20 mm	001506	green	9	20	10
Injection adapter (Ø 15) for drill-Ø 20 mm	001508	green	15	20	10
Injection adapter (Ø 9) for drill-Ø 25 mm	001507	black	9	25	10
Injection adapter (Ø 15) for drill Ø 25 mm	001509	black	15	25	10
njection adapter (Ø 9) for drill-Ø 30 mm	090689	grey	9	30	10
njection adapter (Ø 15) for drill-Ø 30 mm	090700	grey	15	30	10
njection adapter (Ø 9) for drill-Ø 35 mm	090699	brown	9	35	10
Injection adapter (Ø 15) for drill-Ø 35 mm	090701	brown	15	35	10
njection adapter (Ø 9) for drill-Ø 40 mm	505077	red	9	40	10
Injection adapter (Ø 15) for drill-Ø 40 mm	505079	red	15	40	10
njection adapter (Ø 9) for drill-Ø 45 mm	508909	yellow	9	45	10
Injection adapter (Ø 15) for drill-Ø 45 mm	508910	yellow	15	45	10
njection adapter (Ø 9) for drill-Ø 55 mm	505078	ecru	9	55	10
Injection adapter (Ø 15) for drill-Ø 55 mm	505080	ecru	15	55	10
Extension tube Ø 9 (1,0 m)	048983	_	-	-	10
Extension tube Ø 15 (10,0 m)	530800	_	_	_	1

Assortment

Compressed air nozzles



Compressed air nozzles

		For drilling diameter	Match	Sales unit
Item	ArtNo.	[mm]		[pcs]
Compressed air nozzles D12-D15	511956	12 - 15	Compressed-air cleaning tool ABP, Compressed air cleaning hose	2
Compressed air nozzles D16-D19	511957	12 - 15	Compressed-air cleaning tool ABP, Compressed air cleaning hose	2
Compressed air nozzles D20-D25	511958	20 - 25	Compressed-air cleaning tool ABP, Compressed air cleaning hose	2
Compressed air nozzles D30-D35	511959	30 - 35	Compressed-air cleaning tool ABP, Compressed air cleaning hose	2
Compressed air nozzles D40-D55	511960	40 - 55	Compressed-air cleaning tool ABP, Compressed air cleaning hose	2

Compressed-air cleaning tool / Blow-out pump / Compressed air cleaning hose







Compressed-air cleaning tool ABP

Blow-out pump ABG

Compressed air cleaning hose

		Description	for drill hole depth	Sales unit
Item	ArtNo.		[mm]	[pcs]
Compressed-air cleaning tool ABP	059456	Compressed air cleaning device with compressed air nozzle D20 - D25	380	1
Blow-out pump ABG	089300	Hand blower	160	1
Compressed air cleaning hose	019705	Flexible cleaning hose incl. pistol	220	1

Dispenser















FIS DM S

FIS AM

FIS DM S-L

FIS AM S-XL

FIS DB S Pro

FIS DB SL Pro

FIS DP S

		Description	Sales unit
Item	ArtNo.		[pcs]
FIS DM S	511118	Manual dispenser for 360 ml- and 390 ml cartridges	1
FIS AM	058000	Manual dispenser for 360 ml- and 390 ml cartridges	1
FIS DM S-L	510992	Manual dispenser for 585 ml cartridges	1
FIS AM S-XL	563241	Manual dispenser for 825 ml cartridges	1
FIS DB S Pro	558955	Battery operated dispenser for 360 ml- and 390 ml-cartridges with 1x charger 12-36V EU, 1x battery pack 18V 2,0 Ah, 1x screw off handle, 1x belt hook, 1x hard case	1
FIS DB SL Pro	562004	Battery operated dispenser for 585 ml and 825 ml-cartridges with 1x charger 12-36V EU, 1x battery pack 18V 2,0 Ah, 1x screw off handle, 1x belt hook, 1x hard case	1
FSS-B 18V 2,0Ah	563787	Battery Pack 2,0 Ah FIS DB S Pro, FIS DB SL Pro	1
FSS-B 18V 4,0Ah	552930	Battery Pack 4,0 Ah FIS DB S Pro, FIS DB SL Pro	1
FIS DP S-XL	512401	Pneumatic dispenser for 1500 ml cartridges	1

Drilling aid / scrabbeling tool





Drilling aid 3pcs.

Scabbling tool

		Match	Description	Dimensions	Sales unit
Item	ArtNo.			[mm]	[pcs]
Drilling aid 3pcs.	090819	_	-	_	1
Scabbling tool	001253	Chuck type SDS max	SDS-max stocker for roughening the concrete surface	45 x 240	1



- The fischer FIS-Rebar case contains all the necessary accessories and documentation for creating rebar connections in accordance with the approval.
- The FIS-Rebar case is regulated in the respective injection systems according to ETA for post-Installed rebar connections.

FIS-Rebar case



FIS-Rebar case

		Contents	Sales unit
Item	ArtNo.	[mm]	[pcs]
FIS-Rebar case D	505941	8 x Cleaning brush BSB, 5 x Extensions for cleaning brushes à 40 cm, 1 x SDS Chuck with internal thread M 8, 24 x Injection adapter, 1 x Cleaning hose complete, 1 x Brush control template, 8 x Cleaning nozzle, 1 x Marker tape, 1 x Digital thermometer, 1 x Protective goggles, 1 x Installation instructions (german), 10 x Installation report, 2 x Flat spanner SW 7 and the relevant approvals	1

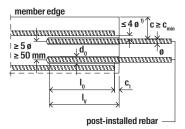
Loads for post-installed rebar connections.

Injection systems FIS EM Plus or FIS RC II with reinforcing steel B500B⁵⁾ in accordance with rebar theory

Design resistances and permissible loads 9 of single, post-installed rebars in cracked or non-cracked normal concrete of the strength class C20/252.

Reinforcing steel B500B	Basic value for the anchorage length for FIS EM Plus	Basic value for the anchorage length for FIS RC II	Maximum anchorage depth	Maximum design resistance for axial tensile load	Maximum permissible tensile load
fyk / fuk 500 / 540 N/mm²					
	l _{b,rqd} 4)	l _{b,rqd} 4)	I _{V,max}	N _{Rd,s} 3)	N _{zul,s} 3)
Туре	[mm]	[mm]	[mm]	[kN]	[kN]
Ø 8 mm	378	378	1800 (3000)	21.9	15.6
Ø 10 mm	473	473	1800 (3000)	34.1	24.4
Ø 12 mm	567	567	1800 (3000)	49.2	35.1
Ø 14 mm	662	662	1800 (3000)	66.9	47.8
Ø 16 mm	756	756	1800 (3000)	87.4	62.4
Ø 20 mm	945	945	1800 (3000)	136.6	97.6
Ø 22 mm	1040	1040	2000 (1800) ⁷⁾	165.3	118.1
Ø 24 mm	1134	1134	2000 (1800) ⁷⁾	196.7	140.5
Ø 25 mm	1181	1181	2000 (3000)	213.4	152.4
Ø 26 mm	1229	-	2000	230.8	164.9
Ø 28 mm	1323	1323	2000 (3000)	267.7	191.2
Ø 30 mm	1418	1418	2000	307.3	219.5
Ø 32 mm	1512	1512	2000 (3000) (1500)8)	349.7	249.8
Ø 34 mm	1607	-	2000	394.7	282.0
Ø 36 mm	1701	-	2000	442.6	316.1
Ø 40 mm	1890	-	2000	546.4	390.3

For planning and design the complete European Technical Assessments ETA-17/1056 (FIS EM Plus) or ETA-22/0502 (FIS RC II) have to be considered. For determination of the installation parameters (minimum concrete cover distances, etc.) as well as required transverse reinforcement see EN 1992-1-1 and general installation rules of the assessments.



 $^{^{\}text{1}}$ If the clear distance of the lapped bars is larger than 4 x Ø, EC2 must be applied.

 $^{^{\}eta}$ The partial safety factors for resistance taken from the European standard EN 1992-1-1 as well as a partial safety factor for action of γ_L = 1.4 are considered.

²⁾ The ETAs for FIS EM Plus and FIS RC II permit post-installed rebar connections in concrete C12/15 up to C50/60. The above mentioned basic value for anchorage length changes depending on the relevant concrete strength class.

³⁾ When utilising the full steel load capacity.

⁴⁾ Basic value of the anchorage length in accordance with EN 1992-1-1, section 8.4.3 for concrete strength class C20/25 and good bond conditions.

⁵⁾ All reinforcing steels with characteristic yield strength f_w = 400 - 600 N/mm² in accordance with EN 1992-1-1 Annex C, Table C.1 and C.2N. The above-mentioned basic value for the anchorage length as well as maximum steel resistance (see footnote 3) will change accordingly.

⁶⁾ With FIS EM Plus or FIS RC II post-installed rebars are approved in dry or wet concrete with temperatures up to +50 °C (resp. short term up to +80 °C) and drill hole cleaning in accordance with ETA.

⁷⁾ Only FIS RC II.

⁸⁾ FIS RC II at installation temperature $T_i > 0$ °C.

Loads for reinforcing anchors.

Rebar anchor FRA with injection systems FIS EM Plus and FIS RC II in accordance with rebar theory

 $Design \ resistances \ and \ permissible \ loads^{9,2} \ of \ single, \ post-installed \ Rebar \ anchor \ in \ cracked \ or \ non-cracked \ normal \ concrete \ of \ the \ strength \ class \ C20/25^3.$

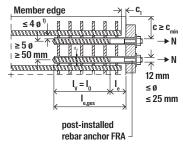
	Basic value for anchorage length	Maximum anchorage depth	Maximum embedment depth	Maximum Installation torque	Maximum design resistance for axial tension load	Maximum permissible tension load
	l 4) b,rqd	I _{v,max}	l _{e,ges,max}	T _{inst}	N _{Rd,s} ⁵⁾	N _{perm,s} ⁵⁾
Туре	[mm]	[mm]	[mm]	[Nm]	[kN]	[kN]
FRA 12/900 M12	567	800	900	≤ 50	49.2	35.1
FRA 16/1100 M16	756	1000	1100	≤100	87.4	62.4
FRA 20/1400 M20	945	1300	1400	≤ 150	136.6	97.6

For planning and design the complete European Technical Assessments ETA-17/1056 (FIS EM Plus) or ETA-22/0502 (FIS RC II) have to be considered. For determination of the installation parameters (minimum concrete cover distances, etc.) as well as required transverse reinforcement see EN 1992-1-1 and general installation rules of the assessments.

- ¹⁾ The partial safety factors for resistance taken from the European standard EN 1992-1-1 as well as a partial safety factor for action of γ, = 1.4 are considered.
- 2) With FIS EM Plus and FIS RC II post-installed Rebar anchors are approved in dry or wet concrete with temperatures up to +50 °C (resp. short term up to +80 °C) and drill hole cleaning in accordance with ETA.
- ³⁾ The ETAs for FIS EM Plus and FIS RC II permit post-installed rebar connections in concrete C12/15 up to C50/60. The above mentioned basic value for anchorage length changes depending on the relevant concrete strength class.
- 4) Basic value of the anchorage length in accordance with EN 1992-1-1, section 8.4.3 for concrete strength class C20/25 and good bond conditions.
- ⁵⁾ For utilisation of the full steel capacity.

General rules of construction

- The Rebar anchor FRA is permitted to transfer tension loads in direction of the axis of the rebar only.
- \cdot I_v and I_o is according to approval.
- According to approval it has to be proved that sufficient transverse reinforcement is available.



 $^{1)}$ If the clear distance of the lapped bars is larger than 4 x ø, EC2 must be applied.

- Concrete cover of the post-installed rebar anchor
- $\begin{array}{cc} \mathbf{c_1} & \quad \mathbf{Concrete} \ \mathbf{cover} \ \mathbf{of} \ \mathbf{the} \ \mathbf{front} \ \mathbf{side} \ \mathbf{of} \ \mathbf{the} \\ & \quad \mathbf{existing} \ \mathbf{rebar} \end{array}$
- I Concrete cover above the welding
- c_{min} Minimum concrete cover acc. to approval
- ø Diameter of the post-installed rebar anchor
- l. Lap length
- I_v Effective anchorage depth of the rebar
- $I_{\rm e,ges}$ Embedment depth of the rebar anchor
- d₀ Nominal drill diameter

References worldwide




Hong Kong-Zhuhai-Macau Bridge

Far – Further – the Hong Kong-Zhuhai-Macao Bridge. 20 times as long as the Golden Gate Bridge in San Francisco, it serves as an overwater crossing for tens of thousands of passenger every day. Designed for a service life of 120 years, FIS EM Plus was the right choice and used, due to its certified durability and its suitability for anchorages in coastal regions as well as post-installed rebar connections.



The largest infrastructure project in Western Europe "Grand Paris Express" will double the length of the Paris metro network by 2030 and connect the city centre with the Paris suburbs. In 14 years 200 km of additional railway lines with 68 new metro stations will be built. The FIS EM Plus ensures structural integrity by using it to connect the floor plates to the retaining walls.



REBAR-FIX.

For the design of post-installed rebar connections in concrete construction.

fischer REBAR-FIX enables engineers to quickly and easily create a verifiable proof for post-installed rebar connections via clearly defined configurations, set out in the approvals. In addition to EC2 Part 1-1 for end anchorages, tensile force covers and lap joints, the verification according to EOTA TR 069 can also be used for flexurally stiff connections without the need for

reinforcement in the existing structure. Special cases can be designed using the engineering method (ENSO) which is included in the software.

Your advantages at a glance

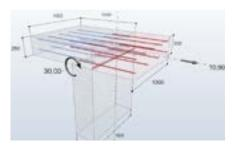
- Design using fischer approved mortar systems RebarConnect FIS RC II and FIS EM Plus.
- Designs can be created for all concrete compressive strength classes from C12/15 to C50/60 according to EN 206:2013.
- FIS EM Plus rod diameter 8-40 mm and RebarConnect FIS RC II rod diameter 8-32 mm.
- · Status bar with degree of utilization.
- · Proof under the influence of fire possible.
- · Verifiable printout.
- · Materials required listed in the printout.
- · Verification according to EN 1992-1-1:2004+AC:2010.
- · Verification according to TR 069.
- Design according to "ENSO" (Engineering Solution) for special cases (e.g. frame nodes).
- · Proof of tensile load, torque and transverse load.




The program can be downloaded free of charge on the fischer website (as a complete package) from the link below:

www.fischer-international.com/fixperience

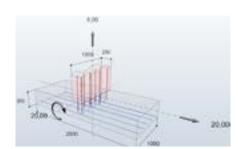
If you have any questions about the application: Phone: 01805 520 29 01 or E-Mail: anwendungstechnik@fischer.de



Connection plate / plate with support



Connection plate / wall



Connection wall / foundation

System accessories drill bits.

fischer offers a wide range of drill bits. For post-installed rebar connection, the fischer hammer drill Quattric II (Ø 12 - 25) and the hammer drill SDS Max II (Ø 12 - 40) with drill lengths over 2 m as well as the hollow drill FHD and FHD Max (Ø 12 - 35) are suitable.

Hammer drill bit Quattric II

- · "Power Shoulders" for improved break-up performance in concrete.
- · Massive main cutting edges for rapid drilling progress.
- · Centering tip for easy positioning.
- · Two-piece spiral increases drilling speed and prolongs service life.



Hammer drill bit SDS Max IV

- · The SDS-Max drive optimises power transmission and enables fast drilling progress in large-volume holes.
- · The four-edged drill head prevents jamming in the reinforcement unlike to conventional drill bits.
- \cdot The 4-speed drill efficiently removes drilling dust from the borehole thus reducing wear.
- · The core-reinforced drilling coil ensures maximum energy transfer and reduces vibration.



Hollow drill bit FHD / FHD Max

- Drilling and hole cleaning in one operation replaces conventional cleaning for both chemical and mechanical anchors (with appropriate ETA approval).
- · Time savings of 55% for correct drill hole creation.
- · Drill dust extracted during the operation creating a cleaner and healthier environment.
- · Removal of dust from drill tip reduces jamming and ensures smoother faster drilling when compared to conventional drills.
- · Centering tip for easy and accurate drilling, prevents slipping on smooth surfaces.



The battery dispenser for professionals.



More information:

The detachable handle and belt hook ensure

the dispenser is easy and comfortable to use. · The sturdy design of the device guarantees reliable and long-lasting use under demanding building

· The 18V technology delivers the necessary dispensing power. Furthermore, the battery is compatible with all Cordless Alliance System (CAS)

power tools and chargers worldwide.

site conditions.

www.fischer-international.com/dispenser

Art.-No. 562004 (EU)

Art.-No. 564961 (UK)

Convenient Belt Hook

for easy carrying.

Seminars for contractors.

Qualification training for post-installed rebar connections (including in diamond-drilled holes)

The seminar is aimed at contractors in the construction industry. At the end of the seminar, participants receive a certificate confirming that they have been trained in the installation of post-installed rebar connections in accordance with the requirements of the Model Administrative Regulation on Technical Building Regulations (MVV TB) and the Administrative Regulation on Technical Building Regulations (VV TB) of the respective federal states. This stipulates that "the installation of post-installed rebar connections must be carried out by companies that have a qualified manager, a site supervisor and site personnel who are specially trained to carry out the reinforcement connections and can provide evidence of a valid certificate for this purpose." You will be authorized to perform post-installed rebar connections in hammer-drilled, pneumatic-drilled and diamond-drilled holes in accordance with the European Technical Assessments.

Introduction to the procedure (Theory)

- · Requirements of the approval to the contractor.
- · Required equipment.
- Special conditions for using various fischer injection systems for post-installed rebar connection.

Installation procedure (Practical)

- · Creation of the drill hole (> 1m).
- · Drill hole cleaning.
- · Filling drill hole with injection mortar.
- · Inserting the reinforcement bar.

Examination

 Validated by an independent auditor appointed by DIBt (theoretical and practical examination).



Our 360° service to you.

From software solutions, to training, to personal consulting. As a reliable partner, we are always happy to assist you with technical advice and prcatical solutions



Your advantages:

- We have an extensive range of products from chemical resin systems and steel anchors through to nylon anchors.
- We offer competance and innovation as a reult of our own research, development and production.
- We have a global presence and active sales service in over 100 countries.
- Qualified technical consulting for cost effective and approved fastening solutions. Onsite technical assistance on site if requested.
- · Training sessions, with and without accreditation, at your location or at the fischer academy.
- Design and construction software for demanding. applications.

Design Software fischer FiXperience.

The fischer design Software FiXperience gives you safe and reliable support in accessing the fixings for your projects whether you are a planer, structural engineer or constructors. Measuring has never been so simple!



Software and modules for your daily work.

- The modular design program includes engineering software and application modules.
- The software is based on international design standards (ETAG 001, EC1, EC2, EC3 and EC5), including the national application documents.
 All standard load and units of measurement are available.
- Incorrect input will be recognized and the software will give tips to ensure the correct result. This ensures a safe and reliable designs every time.
- The graphical image can easily be rotated through 360°, panned, tilted or zoomed as required.
- · The 3D display gives a detailed and realistic image.
- The "live update" feature helps to keep the program up to date ensuring you are always working with the latest version.
- Free download and updates at: www.fischer-international.com/fixperience

	~
- 2	_
	ñ
	⋍
- 4	_
Ī	π
	к
	ᆲ
- 8	Ē
- 2	=
-7	0
- 7	ā
٠,	J
- (=
	Ξ
-	_
- 7	∺
-	ч
- (၁
	=
	3
- 7	₹,
- 3	Ψ,
	_
- 1	٦
-	2
	7
	9
- (D
	т
- (v
	5
4	2
	◂
- 7	≍
u	D
	٠.
	>
- (π
	=
- 1	=
	_
-	=
- 1	ñ
(5
(5
١	<u>5</u>
.!	<u>5</u>
- 6	5 =
- 6	5
- 6	ַ בּ בּ
7	5 = = =
7	5 = = = =
7	5 = 0 = 0 = 1
7	5 = 50 = 5
7	5 = 50 = 5
	5 = 50 = 5
	5 = 501 = 1.
7	5 III DAIIIILL O
	5 = 500= 1.04
	う ニ つかここし・クイト
	5 Dalling . ozim-^
	5 Dalling . nam-n
	5 Dalillia o Vini-v :
: PO+4::-O 3/10/1 // O	5 III Dellilla o Valni-A · 7
: PO+4::-O 3/10/1 // O	5 Daliiilla • Salvi-A • 77
: PO+4::-O 3/10/1 // O	5 Daliiilla • Calai-A • 77
: PO+4::-O 3/10/1 // O	OZZ · V-IMIKO · PITITIECI III G
: PO+4::-O 3/10/1 // O	SOZZ · V-IMINO · PITITIEG III G
: PO+4::-O 3/10/1 // O	5 Daliiilla • Pillied 0
: PO+4::-O 3/10/1 // O	1/2022 · V-IVINS · PIIIIIPO III G
: PO+4::-O 3/10/1 // O	0/2022 · v-IMINO · PITITIEG III G
: PO+4::-O 3/10/1 // O	10/2022 · v-MP3 · PIIII ed III e
: PO+4::-O 3/10/1 // O	5 DANIHLA • PAINI-A • 7707/01 •
	5 D2/7077 - NINO - PIIIIEG 0
: PO+4::-O 3/10/1 // O	- 10/2022 - v-MIN3 - FILLIED G
: PO+4::-O 3/10/1 // O	
: PO+4::-O 3/10/1 // O	5 0 0 7 7 1 1 1 1 1 1 1 1
: PO+4::-O 3/10/1 // O	9
: PO+4::-O 3/10/1 // O	37 (1) · 10/2022 · v-1MR3 · PITITIED III G
: PO+4::-O 3/10/1 // O	77 (II) · IO/2022 · A-IMINS · PIIIIIEU III G
: PO+4::-O 3/10/1 // O	777 (I) : 10/2022 : V-IVINS : PIIIIIEU III G
: PO+4::-O 3/10/1 // O	3 - 10 - 10 / 20 22 - V-IVINS - FILLIEU III G
: PO+4::-O 3/10/1 // O	222 - V-IMINS : PITITIED III G
: PO+4::-O 3/10/1 // O	1) : 10/2022 : V=101K3 : P11111EQ 111 G
: PO+4::-O 3/10/1 // O	
: PO+4::-O 3/104 // 0	777777 (I) 10/2022 · V-IVINS · FITITIED III G

Dealer:

www.fischer-international.com















fischer stands for

Fixing Systems Automotive fischertechnik Consulting **Electronic Solutions**

fischerwerke GmbH & Co. KG Klaus-Fischer-Straße 1 · 72178 Waldachtal Germany T +49 7443 12 - 0

www.fischer-international.com · info@fischer.de